

Combi oven

Project _______

Item _____

Quantity _____

FCSI section _____

Approval ______

Date _____

Convotherm mini easyTouch

10.10 10 shelves 13" x 18"

- Electric
- Injection/Spritzer
- Right-hinged door



Key features

- 4 operating modes: Steam, combi steam, convection, retherm
- Extra functions:
 - Crisp&Tasty 3 moisture-removal settings
 - HumidityPro 3 humidity settings
 - BakePro 3 levels of traditional baking
 - Reduced fan speed and auto reverse mode
- easyTouch 7" TFT high-resolution glass touch display (capacitive)
- ConvoClean+ system for a fully automatic cleaning system with three intensity levels and Express mode
- Safe Cool Down function before cleaning
- HygieniCare
- WiFi and Ethernet port (LAN)
- USB port integrated in the control panel
- TriColor indicator ring indicates the current operating status
- Steam generated by injecting water into the cooking chamber
- Right-hinged appliance door and sure-shut function
- Safety door latch (with sure-shut function and venting position)
- UL listed ventless (KNLZ) no hood required, local codes prevail

Standard features

- Operating modes:
 - $\circ\quad$ Steam (86-266°F) with guaranteed steam saturation
 - Combi-steam (86-482°F) with automatic moisture adjustment
 - O Hot air (86-482°F) with optimized heat transfer
 - o Retherm function
- easyTouch user interface controls:
 - o 7" TFT high-resolution glass touch display (capacitive)
- Smooth-action, quick-reacting scrolling function
- Climate Management
 - o HumidityPro
 - Crisp&Tasty
- Quality Management
 - Airflow Management
 - o BakePro
 - Multi-point core temperature probe
 - Preheat and cool down function
- Cleaning Management
 - ConvoClean+ fully automatic cleaning system with three intensity settings, with clean and care booster
 - 10-minute express cleaning
 - 2-minute quick rinse (water rinse)
 - Safe cooldown function before cleaning (with door closed)
 - Cleaning profiles can be set as favorites individually
 - Cleaning calendar
- HygieniCare
 - Hygienic handles (door and spray head handles)
 - Hygienic steam function
 - Hygienic control panel films

Standard features

- Production Management
 - Automatic cooking with Press&Go with up to 399 profiles
 - Integrated cookbook with 7 different categories
 - TrayTimer load management for different products simultaneously
 - TrayView load management for automatic cooking of different products using Press&Go
 - Favorites management
 - HACCP data storage
 - WiFi and Ethernet port (LAN)
 - ecoCooking energy saving function
 - LT cooking (low-temperature cooking) / Delta-T cooking
 - Cook&Hold cooking and keeping food warm in a single process
 - Auto Start
 - Manual steaming
 - Rethermalization versatile multi-mode rethermalization function
 - o Flexible shelf spacing
 - Automatic cooling down during cooking and baking (can be activated optionally)

Commercial combination oven with integral systems for limiting the emissions of grease-laden air. This product conforms to the ventless operation recommendations set forth by NFPA96 using the EPA202 test method.







Options

Accessories

Convotherm mini easyTouch

10.10 10 shelves 13" x 18"

- Electric
- Injection/Spritzer
- Right-hinged door



Key features

- 4 operating modes: Steam, combi steam, convection, retherm
- Extra functions:
 - Crisp&Tasty 3 moisture-removal settings
 - HumidityPro 3 humidity settings
 - BakePro 3 levels of traditional baking
 - Reduced fan speed and auto reverse mode
- easyTouch 7" TFT high-resolution glass touch display (capacitive)
- ConvoClean+ system for a fully automatic cleaning system with three intensity levels and Express mode
- Safe Cool Down function before cleaning
- HygieniCare
- WiFi and Ethernet port (LAN)
- USB port integrated in the control panel
- TriColor indicator ring indicates the current operating status
- Steam generated by injecting water into the cooking chamber
- Right-hinged appliance door and sure-shut function
- Safety door latch (with sure-shut function and venting position)
- UL listed ventless (KNLZ) no hood required, local codes prevail

Options

- Matte-black-on-stainless-steel exterior
- Unit door with left-hand hinge
- Available in various voltages

Accessories

- Spray head with continuously adjustable flow regulation
- Equipment stands in various sizes and designs
- KitchenConnect®
- Stacking kits (on feet or casters with compartment for cleaner canister)
- Care products
- Pans
- Trays
- Racks
- Baskets
- Grilling accessories
- mini condensation hood pro (also available coated in black)

Accessories by partners

ConvoVent mini condensation hood by Halton

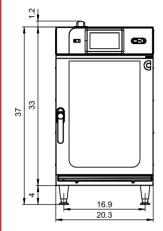


Dimensions

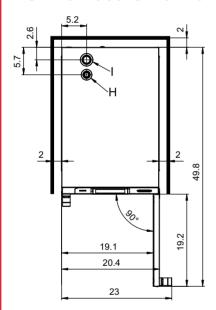
Weights

Views

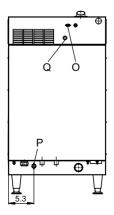
Front view



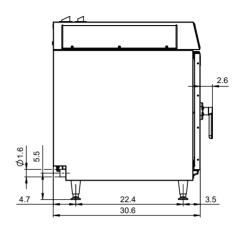
View from above with wall clearances



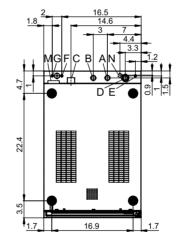
Rear view



Side view



Connection points, bottom of unit



- A Water connection (soft water (filtered), for water injection)
- B Water connection (cold water (unfiltered), for cleaning)
- C Drain connection 1.5"
- D Electrical connection
- E Grounding
- F Rinse-aid connection
- G Cleaning-agent connection
- H Air vent Ø 1.18"
- I Dry air intake Ø 1.69"
- M Safety overflow 2.36" x 0.79"
- N Ethernet connection RJ45
- P Condensation hood accessory CH Pro optional
- Q Thermal cutout reset



Dimensions and weights

Capacity

Electrical specifications

Dimensions and weights

Dimensions including packaging Width x height x depth	22.8 x 47.0 x 35.8	"
Weight		
Empty weight without packaging	15	4 lbs
Packaging weight	29	lbs
Safety clearances*		
Rear	2.0) "
Right-hand side	2.0) "
Left-hand side (larger gap recommen servicing)	nded for 2.0) "
Top**	20	.0 "

^{*} Minimum clearance to heat sources, 20".

Loading capacity

Max. number of food containers		
[Unit has 5 sliding rails; rail spacing 2.68" max.]		
13" x 18" half size sheet pans	10	
12" x 20" by 2 1/2" steam table pans	6	
12" x 20" wire fry baskets	6	
Plates, max Ø 11"	12	
2/3 US hotel pan	5	
Max. loading weight		
Per combi oven	66 lbs	
Per shelf level	11 lbs	

Electrical supply

3~ 208V/240V 60Hz (3/PE)	(for 208V)
Rated power consumption	8.50 kW
Hot air power	10.2 kW @ 230V
Motor output	0.25 kW
Rated current	23.6 A
Supplied with a 4 conductor 6 foot long cord	AWG 10
Recommended supply connection: ground wire	AWG 10
Conductor insulation rating	SOOW*
Permissible connectors	15-30P or L15-30P 15-50P or L15-50P
Ground fault circuit interrupter (GFCI)	according to UL 943 NEC NFPA70
3~ 208/240V 60Hz (3/PE)	(for 240V)
Rated power consumption	11.25 kW
Hot air power	10.2 kW @ 230V
Motor output	0.25 kW
Rated current	27.1 A
Supplied with a 4 conductor 6 foot long cord	AWG 8
Recommended supply connection: ground wire	AWG 8
Conductor insulation rating	SOOW*
Permissible connectors	15-30P or L15-30P 15-50P or L15-50P

 $[\]star$ SO, SOO, STO, STOO, SEO, SJO, SJOO, SJTO, SJTOO, SJEO, HSO, HSOO, HSJO, or HSJOO with or without suffix W

^{**} Depends on the type of exhaust system and the ceiling's characteristics.



Water

Emissions

Water connection

Water supply

Shut-off device

The unit may need to be installed with an appropriate backflow preventer in order to comply with all applicable federal, state, and local laws and regulations.

Water supply

Two 3/4" inner diameter GHT-M (garden hose adapter). The unit is designed for a fixed connection to the water supply using a connecting hose with a minimum inner diameter of 1/2"

Flow pressure,

without ConvoClean system

Flow pressure,

with ConvoClean system

43.5 - 87 psi (3 - 6 bar)

29 - 87 psi (2 - 6 bar)

Unit drain

Version

Naturally ventilated pipe to open pan or drain/channel, min. 1

ventilation clearance

Type

Depending on the length of the line and the elements used in the line, the minimum inner diameter of the line is 11/2" or 2"

Water consumption

Water connection A*

Ø water consumption during cooking 0 - 4.0 gph Max. water throughput 0.13 gpm

Water connections A, B with ConvoClean system

Ø water consumption during cooking** 0 - 5.3 gph Max. water throughput 2.6 gpm

* Values intended as guide for specifying the water treatment system.

** Incl. water required for cooling the wastewater.

NOTICE: See connection positions diagram, p. 3.

Emissions

Dissipated heat*	
Latent	1740 BTU/h
Sensible	1911 BTU/h
Drain temperature	140 °F
Decibel rating	max. 60 dBA

Water quality

Water connection A* for water injection

General requirements

Drinking water, typically soft water (install a water treatment system if necessary)

TDS 70 - 125 ppm

Hardness 70 - 125 ppm (4-7 gpg)

Water connection B* for cleaning

General

Drinking water, typically untreated water

requirements

70 - 360 ppm

TDS

70 - 360 ppm (4-21 gpg)

Water connections A, B*

pH value 6.5 - 8.5 Cl- (chloride) max. 60 ppm Cl₂ (free chlorine) max. 0.2 ppm SO₄²⁻ (sulfate) max. 150 ppm Fe (iron) max. 0.1 ppm SiO₂ (silica) max. 13 ppm NH₂Cl (monochloramine) max. 0.2 ppm Temperature max. 104 °F / max. 40 °C

* Please refer to the connection points diagram, p. 3.

NOTICE: The owner/operator/purchaser must ensure that the water quality requirements are met. Otherwise the unit warranty is void.



ACCESSORIES

(For more detailed information, please refer to the Accessories brochure.)

Condensation hood accessory CH Pro

Electrical supply*	
Rated voltage	208/240V 1PH 60Hz
Rated power consumption	215 W
Power supply wire gauge	AWG 16
Plug (preinstalled)	NEMA 6-15P
Dimensions without packaging	
Width x height x depth	20.5 x 9.3 x 33.7 "
Weight without packaging	68 lbs
Top safety clearance**	20 "

^{*} Mains electrical supply required at customer's site

Halton condensation hood

Electrical supply	
Rated voltage	120V 1PH 60Hz
Rated power consumption	220 W
Rated current	1.8 A
Power supply wire gauge	AWG
Plug (preinstalled)	NEMA 5-15
Plug (preinstalled) Dimensions without packaging	NEMA 5-15
	NEMA 5-15 20.5 x 15.0 x 41.3 "
Dimensions without packaging	

^{**}Depends on the type of exhaust system and the ceiling's characteristics.

Please note:

- This document is to serve planning purposes only.
- Please refer to the Installation manual for further technical data and for instructions on installation and setup.



Mayfield Village, OH 44143, USA

www.convotherm.com